

Ord Minnett
East Coast Mining Conference
30 March 2022

ASX: AML



Cautionary statement

This document has been prepared by Aeon Metals Limited (**Aeon**) for the purpose of providing a comprehensive company and technical overview to interested analysts and investors. This document is not a prospectus, product disclosure statement or other offering document under Australian law or any other law (and will not be lodged with the Australian Securities and Investments Commission or any other foreign regulator). Accordingly, this document is not, and does not constitute an offer or an invitation to acquire shares in Aeon or any other financial product.

The contents of this document are for information purposes only and are presented in summary form. It should be read in conjunction with Aeon's most recent financial report and Aeon's other periodic and continuous disclosure information lodged with the Australian Securities Exchange, which is available at www.asx.com.au.

This document reflects various technical and economic conditions at the time of writing, or projected future conditions based on an assessment of trends using currently available information. Given the nature of the resources industry, these conditions can change significantly over relatively short periods of time. Consequently, actual results and outcomes are likely to vary (whether more or less favourable) from those detailed in this document.

Any statements, opinions, projections, forecasts or other material contained in this document (**Information**) is presented by Aeon for use only by the company or person to whom it is presented and do not constitute any commitments, representations or warranties by Aeon or its officers, agents, employees or associates. Except as required by law, no responsibility or liability is accepted by Aeon or any of its officers, employees, agents or associates, nor any other person, for the Information or for any action taken by the recipient or any of the recipient's officers, employees, agents or associates on the basis of the Information.

No representation or warranty, express or implied, is made as to the fairness, accuracy or completeness of the Information, opinions and conclusions contained in this document or any other information Aeon or any other person otherwise provides to you. To the maximum extent permitted by law, Aeon and any other person disclaim all liability in connection with reliance on this document.

Forward-looking statements, opinions and estimates provided in this document are based on assumptions and contingencies which are subject to change without notice, as are statements about market and industry trends, which are based on interpretations of current market conditions. Accordingly, there can be no assurance that actual outcomes will not materially differ from these forward looking statements. Forward-looking statements include, but are not limited to, statements preceded by words such as "expect", "anticipate", "estimate", "intend", "believe", "guidance", "should", "could", "may", "will", "predict", "plan" and other similar expressions. These statements are provided as a general guide only and should not be relied upon as an indication or guarantee of future performance. Past performance information given in this document is given for illustrative purposes and should not be relied upon as (and is not) an indication of future performance. Aeon undertakes no obligation to revise the forward-looking statements included in this document to reflect any future events or circumstances after the date of this document, or to reflect the occurrence of unanticipated events, except as may be required under applicable securities laws.

The Information contained in this document does not constitute investment, legal, accounting, regulatory, taxation or other advice and does not take into account your investment objectives or legal, accounting, regulatory, taxation or financial situation or particular needs. Recipients of this document must make their own independent investigations, consideration and evaluation. By accepting this document, the recipient agrees that if it proceeds further with its investigations, consideration or investment evaluation, it shall make and rely solely upon its own investigations and enquiries, and will not in any way rely upon this document.

Except for statutory liability which cannot be excluded, Aeon, its officers, employees, agents and advisers expressly disclaim any responsibility for the accuracy or completeness of the material contained in this document and exclude all liability whatsoever (including in negligence) for any loss or damage which may be suffered by any person as a consequence of any Information in this document or any error or omission there from.

The distribution of this document in jurisdictions outside Australia may be restricted by law and you should observe any such restrictions. Any failure to comply with such restrictions may constitute a violation of applicable securities laws. In particular, this document may not be distributed or released in the United States.



The Company

Aeon Metals Limited - ASX: AML



VISION

Making a difference – creating sustainable value by delivering key metals driving the low carbon future.



MISSION We are focussed on embracing innovative approaches to source energy metals responsibly and sustainably to

enhance the prosperity of the community, the environment and our shareholders through discovering, developing

and operating our assets to their fullest potential.



VALUES

Harnessing teamwork, recognising individual performance

BOARD

Accepting responsibility, relishing accountability

Satisfying stakeholders, striving for personal satisfaction

Showing respect, earning trust

COMPANY SNAPSHOT	
Enterprise Value	A\$80 million
Major shareholder	OCP Asia (44.8%)
Top 20 shareholders	70%
Exploration Tenements	4,445m ²
Major Project	Walford Creek (100%)

Paul Harris	Over 28 years' experience in financial markets and resources investment banking. Previously MD, Head of Metals and Mining at Citi.
Dr Fred Hess	Over 40 years' experience in mining project development and operations in senior management roles across the Asia Pacific region. Former MD of ASX listed PanAust Ltd which was acquired by GRAM for A\$1 billion in 2014.
Ivan Wong	Over 27 years' experience in running various businesses in Australia. Mr Wong has well established connections in China.
Andrew Greville	International mining executive with over 36 years' experience and a track record of success in business development, M&A, product marketing and strategy.



Investment highlights

Applying a fresh approach to a globally significant copper and cobalt project

Responsibly sourced future energy metals

- Our flagship Walford Creek Project is located in north-west Queensland, a Tier 1 jurisdiction for ethical sourcing of mineral products
- · Walford Creek is set to produce copper, cobalt, zinc, silver and nickel; key metals of the low carbon future

High-value metal end-products

- Total production of 590 kt CuEq and nameplate annual output of ~50 kt CuEq over an initial operating life of 14 years
- Planned end products are a mix of high value refined metals and battery precursor nickel/cobalt sulphates

Highly leveraged to Cu and Co prices

- Globally competitive upfront capital intensity of ~US\$15,000 per tonne annual CuEq and attractive AISC of US\$2.0 2.2/lb CuEq
- Ungeared, real, post-tax NPV_{8%} of A\$375 805 m with projected LOM net free cash flows of A\$1,200 1,900 m

Defined study and development pathway

- Scoping Study completed in June 2021; conventional open pit and underground mining with bulk flotation & leaching
- PFS due in Apr 2022

Substantial potential exploration upside

- Drilling program completed in 2021 upgrade to Walford Creek Mineral Resource Estimate in March 2022
- Proposed drilling campaign for 2022 to target resource extension and new target areas

Refreshed and enhanced management team

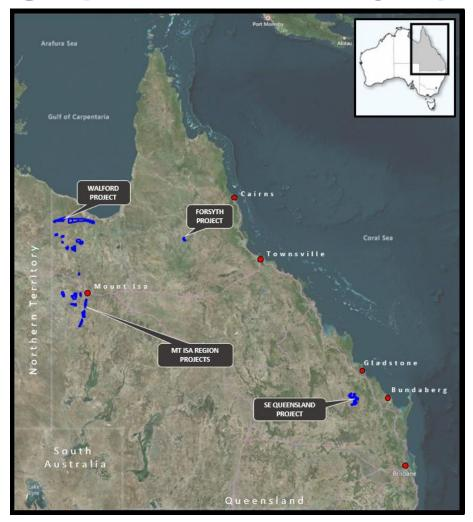
- Experienced metallurgist, Dr Fred Hess, recently appointed MD & CEO (former MD of PanAust)
- Strong Board, technical team and leading external consultants



Refer to Aeon's ASX release of 30 June 2021 (Walford Creek Revised Scoping Study Results) for full details of the Revised Scoping Study (including the specific equation and assumptions utilised for calculation of CuEq volumes). Aeon confirms that all material assumptions underpinning the production target and forecast financial information within the Revised Scoping Study continue to apply and have not materially changed.

Extensive Queensland Tenement Package

Flagship Walford Creek Project plus 4,445 km² base metal prospectivity



Walford Creek Project (100%)

- World class copper province
- >90,000 m drilling over past 5 years
- ~44 Mt polymetallic Mineral Resource underpins development
- Significant near resource, fault bound, strike extension
- Regional upside with >100 km strike of basin edge
- A substantial copper/cobalt development
- Highest grade significant cobalt deposit in Australia

Other North-West Queensland

- Tenement package refined over last 3 years
- Large IOCG system discovered 100km west of Mount Isa
- Multiple drill ready targets

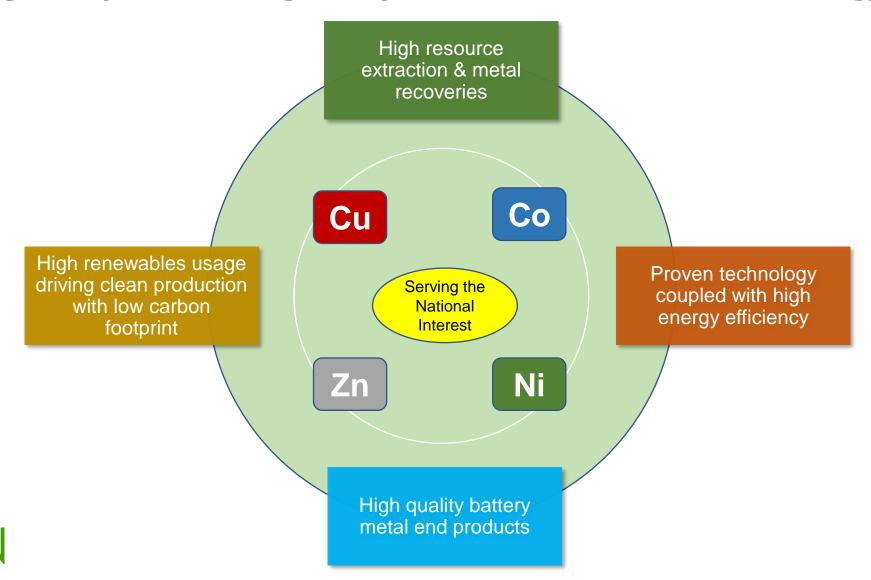
South-East

- Large porphyry style geology
- Close proximity to infrastructure



Towards carbon neutrality

Producing battery metals using battery metals made with renewable energy





Mineral resources

Updated in March 2022

Vardy/Marley Copper Mineral Resource (Mar 2022 - 0.5% Cu cut-off)

Category	Mt	Cu %	Pb %	Zn %	Ag ppm	Co %	Ni %	Pyrite %
Measured	7.3	1.14	1.07	0.89	28.4	0.15	0.06	42.
Indicated	12.1	1.04	1.01	0.66	31.5	0.15	0.07	38.6
Inferred	0.7	1.05	1.09	0.70	38.9	0.14	0.06	42.7
Total	20.1	1.08	1.03	0.75	30.6	0.15	0.06	40.1

Vardy/Marley Cobalt Peripheral Mineral Resource (Mar 2022 - 600ppm Co cut-off on blocks outside of Copper Mineral Resource)

Category	Mt	Cu %	Pb %	Zn %	Ag ppm	Co %	Ni %	Pyrite %
Measured	7.6	0.24	0.87	1.23	19.8	0.10	0.04	43.0
Indicated	11.1	0.26	0.97	1.03	21.9	0.09	0.04	38.2
Inferred	0.5	0.23	1.74	0.91	26.9	0.10	0.04	36.6
Total	19.2	0.25	0.95	1.11	21.2	0.10	0.04	40.1

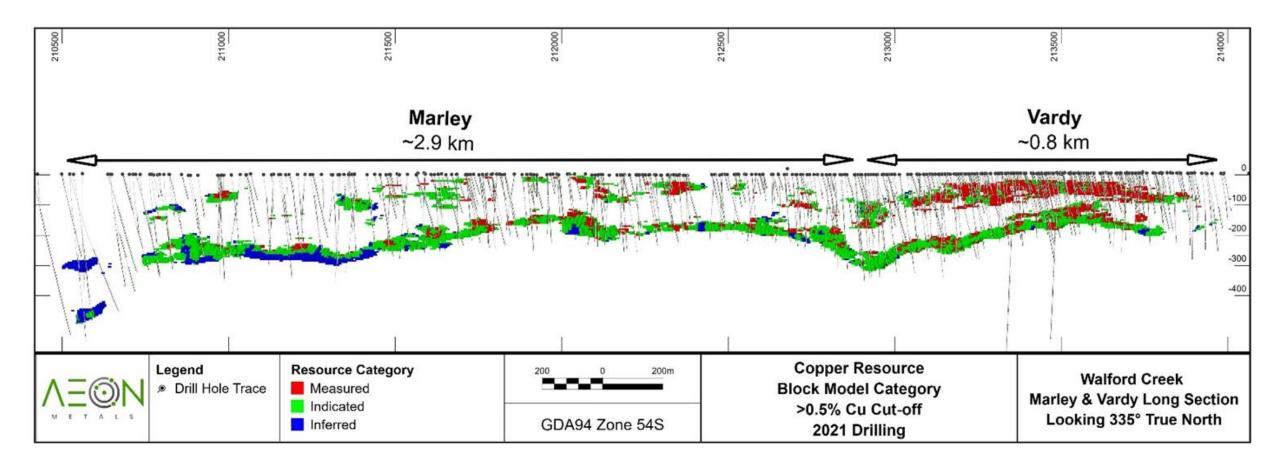
Amy Copper Mineral Resource (Apr 2021 - 0.5% Cu cut-off)

Category	Mt	Cu %	Pb %	Zn %	Ag ppm	Co %	Ni %	Pyrite %
Inferred	5.1	1.25	1.35	0.63	36.9	0.15	0.08	37.7

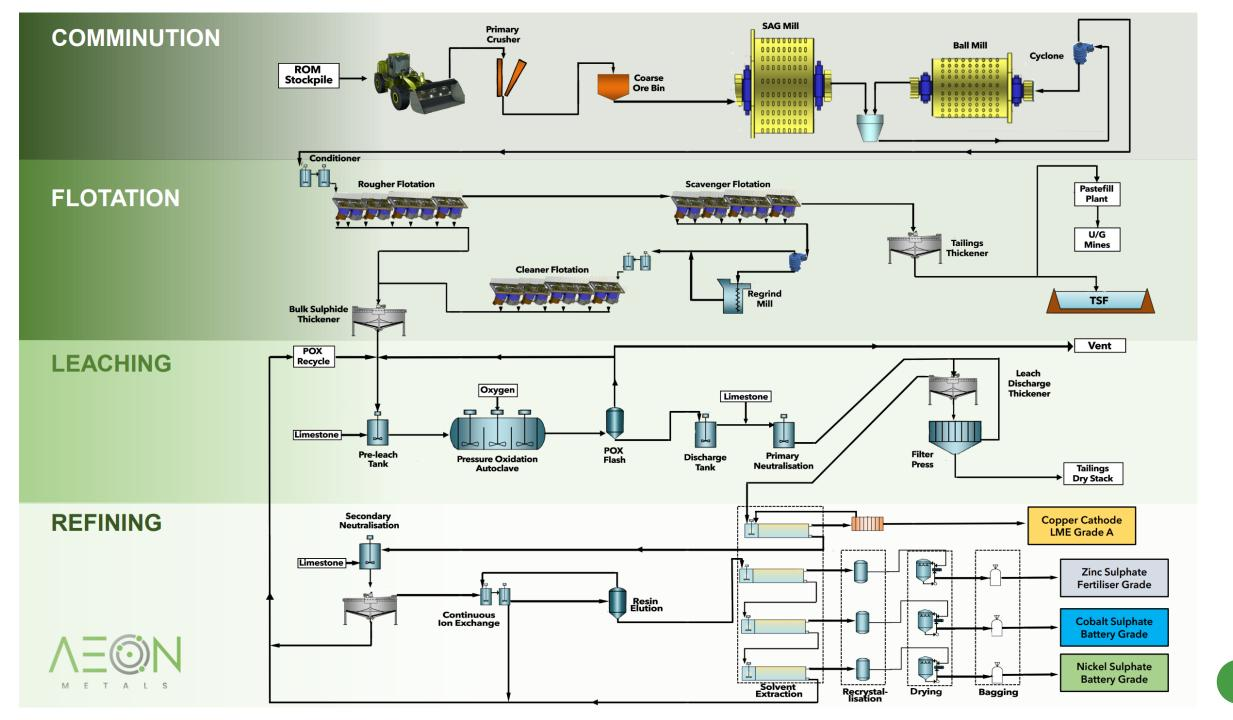


Marley and Vardy

97% measured and indicated







The battery metal end products

Production of multiple metals delivers revenue with in-built portfolio risk reduction

Copper Cathode

Cu metal

LME A grade - 99.99% Cu

100% LME payable

Production ~20 ktpa Cu

Spot Price - US\$10,300/t

Revenue - ~US\$205 mpa

Cobalt Sulphate

CoSO₄.7H₂O (21% Co)

Battery grade - 99% purity

100-130% LME payable

Production ~2.8 ktpa Co

Spot Price - US\$81,850/t

Revenue - ~US\$230 mpa

Zinc Sulphate

ZnSO₄.7H₂O (22% Zn)

Farm grade - 99% purity

100-120% LME payable

Production ~23 ktpa Zn

Spot Price - US\$3,900/t

Revenue - US\$90 mpa

Nickel Sulphate

NiSO₄.6H₂O (22% Ni)

Battery grade - 99% purity

110-130% LME payable

Production ~1.1 ktpa Ni


Spot Price - US\$28,100/t

Revenue - US\$31 mpa





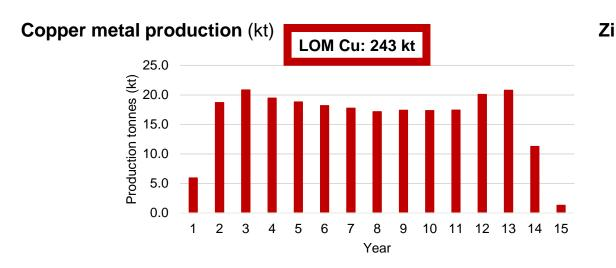


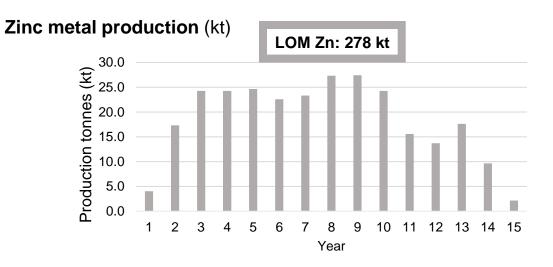




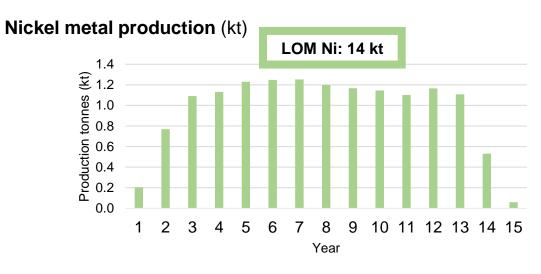
Life-of-mine portfolio metal output

Walford Creek to deliver 590 kt CuEq at ~50 kt nameplate CuEq over an initial 14-year life

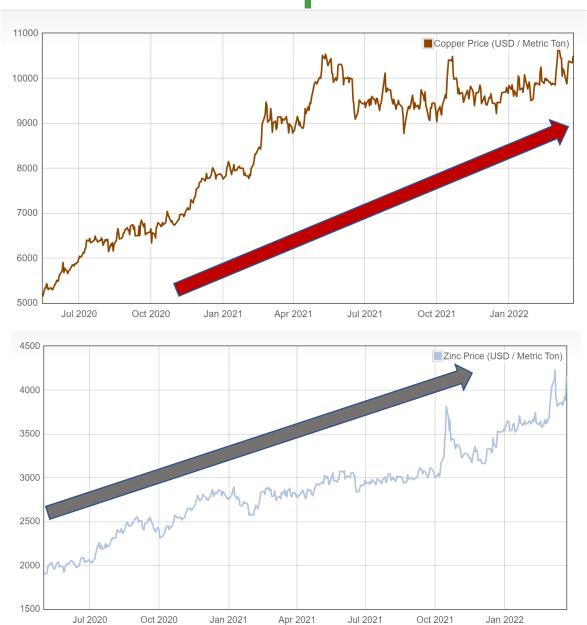




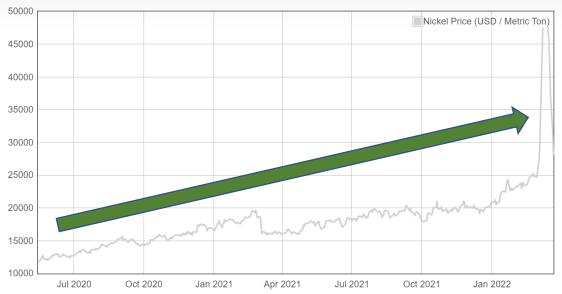




Aeon's metal portfolio is well placed

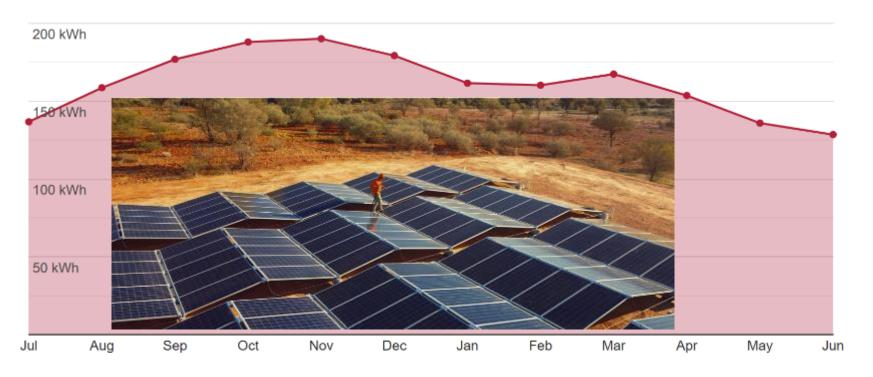






Embracing renewable energy

Lower cost solar PV expected to contribute >30% of total power requirement

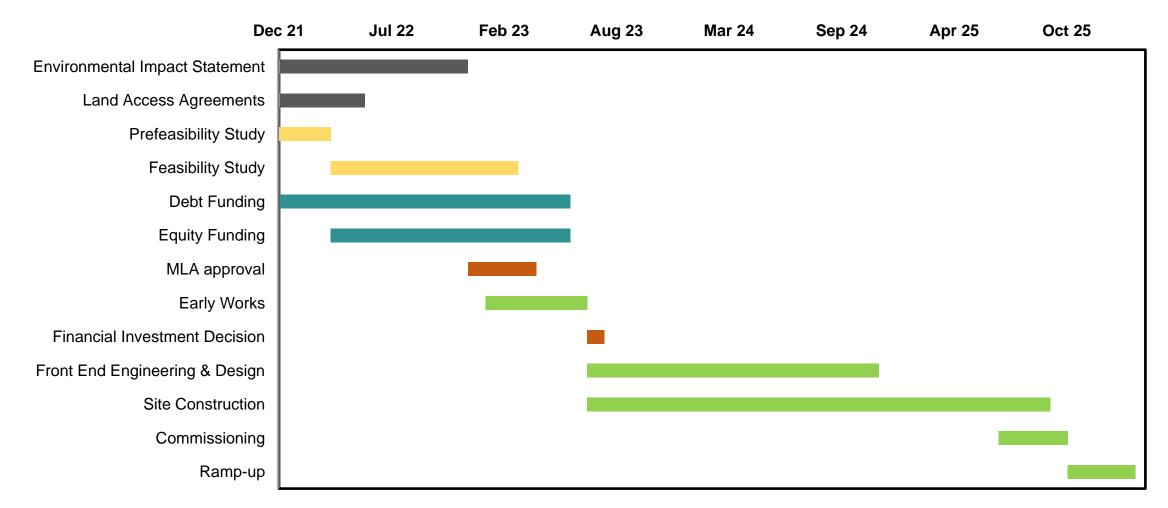


	Jul	Aug	Sep	Oct	Nov	Dec	Jan	Feb	Mar	Apr	May	Jun
Electricity Output(kWh)	137	159	177	188	190	179	162	160	167	154	136	129

- Annual mean solar irradiation: ~6kWhr/m²
- Annual mean sunshine:~10hr/day
- Total electricity pricing (estimated capex + opex):
 - Solar <10c/kWhr
 - Diesel >25c/kWhr
- Potential for >30% of total project electricity demand (54 MW) to be met by solar



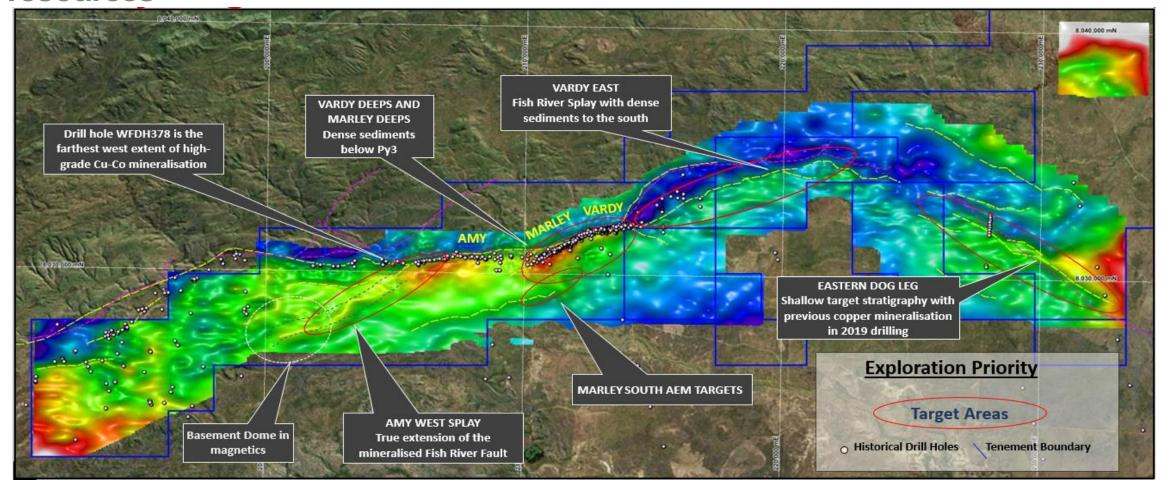
Proposed project timeline 2023 FID followed by 2 years for construction





Exciting new Walford Creek drill targets Recent geophysical surveys highlight potential major extensions to mineral

resources






Vardy Deeps – Key Findings 2021

Unrecognized prospectivity within the Walford Dolomite

- Vardy Deeps target area
 - defined using high resolution gravity data collected in Q2 2021
 - A dense body is modelled sitting beneath the Vardy mineral resource within the Walford Dolomite. This feature cannot be explained by the currently known stratigraphy in the area.
- Mineralisation previously observed in the top 20 metres of the Walford Dolomite
- Appeared to be hosted in brecciated dolomite and demonstrated clean copper tenor
- Historic Walford Dolomite intersects included:
 - WFDH394, 10m @ 5.03% Cu from 209m
 - WFPD156, 9.5m @ 2.15% Cu from 224m
 - WFDD187, 12m @ 0.42% Cu from 218m
 - WFDH400, 3m @ 0.40% Cu from 205m
 - WFDH401, 3m @ 4.91% Cu from 221m
 - WFDH270, 2m @ 4.06% Cu from 225m
 - WFDH390, 3m @ 0.80% Cu from 215m



- 2021 drilling has identified low level copper anomalism now observed over two discrete deeper stratigraphic horizons of 20 and 30m thickness
 - offset from the Fish River Fault
 - exhibit analogous geotechnical signatures to that found higher up within the deposit
- Gravity features remain un-explainable with current observations



35m @ 134ppm Cu from 430m in Walford Peters Creek 38m @ 356ppm Cu from 378m in peripheral zone Targets proximal to from 521m in peripheral zone 33m @ 426ppm Cu from 445m 11m @ 0.54% Cu from 718m 11m @ 0.59% Cu from 741m

Exciting new Walford Creek drill targets Multiple regional high priority targets delineated for further work



. Amy West Splay

• Some of the best copper intersections within the project area are located at the west of the Amy deposit, including drillhole WFDH378 which intersected 19m at 2.2% CuEq from 274m and 17m at 4.84% CuEq from 296 metres which included 9 metres at 5.1% Cu. The new higher resolution geophysics has better delineated a new structural target that is potentially the mineralised continuation of the Fish River Fault to the west.

Eastern Dog Leg

• The Dog Leg prospect is located around 15km to the East of Walford Creek. The area is under cover masking the geology. The continuation of the Fish River Fault is mapped by the 2021 magnetics² to continue beneath this cover. The area has been subjected to limited drilling, including by Aeon with drill hole WFDH483. The hole intersected the favourable PY3 horizon close to surface and a 20m wide zone with sporadic chalcopyrite veining further down the hole³. Magnetic and gravity responses with similarities to those observed at Vardy occur along the Fish River Fault.

3. Marley South airborne electromagnetic (AEM) targets

• Two discrete AEM targets exist south of the existing deposit trend. These targets form along interpreted parallel structures to the Fish River Fault, which were better defined in the 2021 acquired magnetics data.

4. Vardy East Fish River Fault continuation

This target is where the Fish River Fault continues east from the Vardy deposit. This structural zone was well
refined by the 2021 acquired geophysics. Additionally, a magnetic lows and gravity highs adjacent to the FRF
are observed, along with a series of correlating airborne electromagnetic anomalies. The lithology is interpreted
as Walford Dolomite.



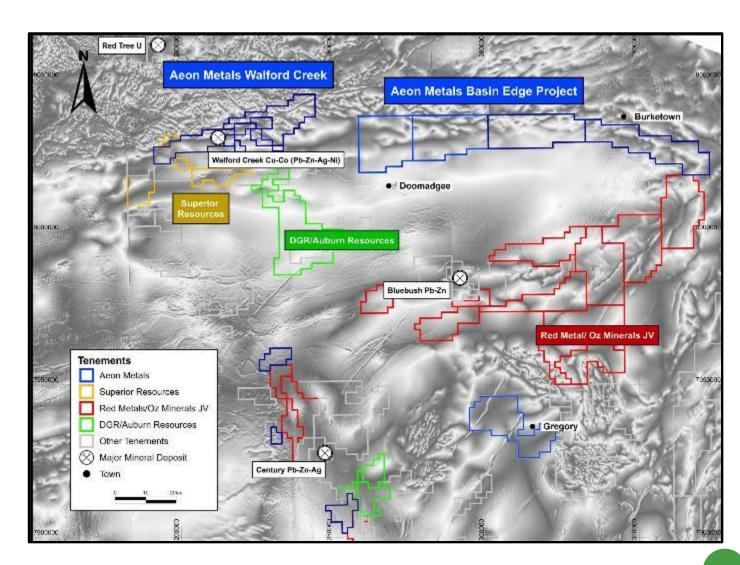
² Aeon's ASX release dated 9 August 2021 (New Drill Targets at Walford Creek)

The wider basin has more to offer

Emerging base metals mineral province that is attracting broader interest

Basin Edge Project

- Strategic tenement holding in what is a World Class Mineral Province
- Under cover and under explored
- Walford Creek mineralisation strike extent suggests potential for further large systems along basin margin
- Recent research shows the regional prospectivity of area associated with changes in lithospheric thickness
- Bluebush Zn-Pb project identified on south side of basin
- Red Metal has secured southern basin edge and is in JV with OZ Minerals (ASX:OZL)





Walford Creek exploration potential Sitting on a "major" new mineral province?

Ground	Position
Gioulia	i OsitiOII

100% ownership, 416 km², first mover status, plus Basin Edge tenements to east (1,254 km²)

Known Extent

10 km strike from Vardy East to Amy West, 2+ mineralised zones, fault structure controlled

Right Mineralisation

Cu & Co dominate, same basic ore type everywhere, high resource/plant recoveries

Excellent Data

High resolution geophysics backed up by extensive drilling database

Target Rich

Vardy & Marley Deeps, Amy West Splay, Dog Leg, Vardy East, Marley South, and Basin Edge

Discovery Potential

How many more Walford Creeks?



Compelling investment rationale

Delivering a portfolio of decarbonising metal exposures in a single project vehicle

TIER 1 JURISDICTION

Responsibly sourced future energy metals from a Tier 1 jurisdiction

MINERAL RESOURCE ESTIMATES

Heavily de-risked Mineral Resource Estimates: 97% Vardy & Marley in M&I PRE-FEASIBILITY STUDY

PFS imminent with first production targeted for CY2026

DIVERSIFIED PORTFOLIO

Diversified portfolio of highvalue metal products for ethical supply chains

LIFE OF MINE

Initial operating life of 14 years with substantial extension potential under evaluation

DRILL TARGETS

Exciting new hi-res geophysics-driven drill targets at Walford Creek for 2022

SOLAR UTLISATION

Sustainable development targeting a low carbon footprint via solar utilisation ATTRACTIVE CASH COST

Attractive forecast cash cost curve and AISC: US\$2.0 - 2.2/lb CuEq

EXPLORATION

Extensive regional exploration upside and Isa West Tier 1 **IOCG** targets



